

MENTOR TRAINING HANDBOOK







CONNECTING **PRISONERS** WITH **MENTORS** IN **CHRIST-CENTERED** RELATIONSHIPS SO THAT LIVES, **PRISONS** AND **CHURCHES** ARE RESTORED THROUGH THE GOSPEL

Dear Mentor,

Thank you for joining Crossroads Prison Ministries! I want to give you a warm welcome as you begin this journey of mentoring men and women in prison through studying God's Word together. You are joining **thousands** of other volunteers across the United States, and in over twenty extension sites worldwide, **bringing hope**, **light and love into prisoners' lives**.

Through your efforts, you will help prisoners build a solid foundation upon which they will grow, base their decisions and find their place and purpose in life. You will also help build up the Church behind prison walls by making God's Word available and applicable to men and women who desperately need its guidance and life-changing message of unconditional love and hope.

God has a special place in His heart for the prisoner. Jesus tells us that if we have visited those in prison, we have visited Him (Matthew 25:36, 40). This call to "remember those in prison as if you were together with them" is also highlighted in Hebrews 13. As you review Bible lessons and write encouraging letters to prisoners, you are fulfilling this biblical mandate.

The Bible is full of letters that encourage God's people toward greater faith and a deeper connection to Jesus Christ. Paul's letters to the churches make up a large portion of the New Testament. These letters, some of which were actually written from prison, were instrumental in growing the early Church and spreading Christianity. Today, over 2,000 years later, the Church continues to be shaped, inspired and encouraged by the letters of Paul.

Through your letters, you will play a key role in guiding and encouraging men and women in prison. Most prisoners rarely have visitors and often feel disconnected from the outside world. Prison culture further perpetuates a cyclical pattern of isolation and loneliness, often leading to despair and, eventually, total hopelessness. Words that you share in your letters may be the only reminder to those who receive them that they have not been forgotten. Most importantly, your words of love and encouragement reflect light to those who are in a very dark place. These words may very well be the only representation of the Gospel they receive. Your words, used by the Holy Spirit, truly have the power to change the trajectory of someone's future.

I want to thank you for stepping out in faith as a representative of the Good News of Jesus Christ. Crossroads is a part of my personal story. Almost 20 years ago, I was a Crossroads student. I am so grateful for people like you who invested in me and helped me navigate my new faith in Jesus. Each lesson and letter I received from my mentors guided me to pursue a deeper, grace-filled relationship with Jesus and, eventually, to realign my life with His will. I held on to the letters for years, rereading them many times, even after my release from prison.

My prayer for you is that the God of hope will "fill you with all joy and peace as you trust in him, so that you may overflow with hope by the power of the Holy Spirit" (Romans 15:13).

In Christ,

Douglas Cupery
Church Mobilization Director

Doulas Capay



Core Values of Crossroads 6 Overview of the Mentorship Program 8 Addressing the Envelope 18 **Additional Resources**



Core Values of Crossroads

The ministry of Crossroads is rooted in the six core values that we uphold. These values guide and inform everything we do as an organization. Please keep these values in mind as you interact with your students.

1. We are Christian. John 3:16-17, 1 John 4:7-11

We find our call to ministry through experiencing the abundance of God's love.

2. We are respectful of all people. Luke 10:25-37, Romans 3:21-24, Colossians 3:1-14

We demonstrate respect, unconditional love and acceptance of all people, recognizing all are created, loved and redeemable by God.

3. We are servants of the Church. Ephesians 4:1-16

We equip the Church to engage in transformational relationships with prisoners, generously providing resources and opportunities for greater growth.

4. We are stewards. Matthew 25:14-30, 2 Corinthians 9:6-15

We are faithful to the purpose for which resources are given and manage them in a manner that maximizes the benefit to the Kingdom of God.

5. We are partners. 1 Corinthians 12:12-26

We recognize our strengths and abilities, we partner with others in humility and with transparency and we embrace the reality that we are better together than any one of us is alone.

6. We are committed to ministry excellence. 1 Peter 4:8-11, Colossians 3:17, 23-24

We evaluate our ministry and work continually to be intentional and strategic as we serve with excellence and urgency to accomplish our mission.

Things to Keep in Mind:

- Your student may not be a Christian. We have students of all faiths and backgrounds who decide to do our courses to learn more about Christianity. Their responses to questions asking them what they believe or what they think may be different from yours. Please do not mark their answers wrong in those instances. Instead, encourage them to continue studying and asking questions. Do your best to acknowledge their perspective and then share the answer to the questions based on your understanding of the Bible and your experience with Jesus and His impact on your life. Don't hesitate to contact us if you have questions or need help with a specific response!
- What you have read and seen on TV regarding prisoners is probably not true. Any preconceived notions you have about prisoners and correctional facilities is not usually their reality. Put that aside and do your best to be open to your students' stories and what God is doing in their lives.
- You will encounter a wide variety of educational backgrounds. A majority of prisoners have had only a limited education. Please keep in mind that we are not saying that men and women in prison are unintelligent. Many are very smart but simply lack education due to life circumstances or choices. If their spelling or sentence structure is not correct or if they do not write much for their essays, but the content of their answers is accurate and they seem to understand the concepts, please do not consider the answers incorrect. Our goal is for students to understand God's Word.
- Keep the focus on the lessons and what God is doing in your and your students' lives through His Word. Please avoid politics and other divisive subjects. You may disagree with a student about something, but please simply encourage them to keep studying and reading the Word. It is not your job to convict them of truth. Prayerfully let the Holy Spirit do His work, and do the best you can to show the student God's love.
- Never ask your students about their crime. None of us would want to be identified continually by the worst thing we ever did or the lowest point in our life. However, some students may choose to tell you. If they do share about their past, please respond graciously and keep in mind that all of us "have sinned and fall short of the glory of God" (Romans 3:23). God does not let our sin define who we are in His eyes once we have decided to follow Jesus. Let your students see that grace from you as well. As the Bible says, "love covers over a multitude of sins" (1 Peter 4:8). Let love prevail.



Overview of the Mentorship Program

Crossroads mentors review students' completed Bible studies, write to them and answer their questions. Mentors share stories from their own lives and help their students see how God is speaking to them through His Word.

There are three levels to the mentorship program:

Tier 1: LEARNING

In this introductory level, students learn about God and basic biblical concepts.

Tier 2:

LIVING

In this intermediate level, students learn how to live out their faith in response to God's love. Tier 2 students study with an individual mentor.

Tier 3:

LEADING

In this advanced level, students study seminary-level material that provides them with the skills they need to become leaders in their communities.

Tier 3 students study with an individual mentor.

All students and mentors begin in Tier 1. As a Tier 1 mentor, you may be assigned to one student, whose lessons you would review consistently, or you may review a different student's lesson each time.

If you review lessons from many different students, you may experience a range of student abilities and review a variety of different lessons. You may receive a packet from a non-Christian studying Lesson 2 of *Who Are You?* one week and then receive a packet from a longtime Christian studying Lesson 12 of *Great Truths of the Bible* the next week.

The goal in reviewing the lesson and writing to each student is to find as many ways as you can to encourage your student to continue learning more about God and to lay a foundation for them to grow in their faith and understand who they are in Christ: God's son or daughter, made in His image and deeply loved by Him.

Students take each course one lesson at a time. Below is an explanation of the progression of a lesson from its starting point in the Crossroads office:

Step 1 Crossroads sends a Bible study lesson to a student.

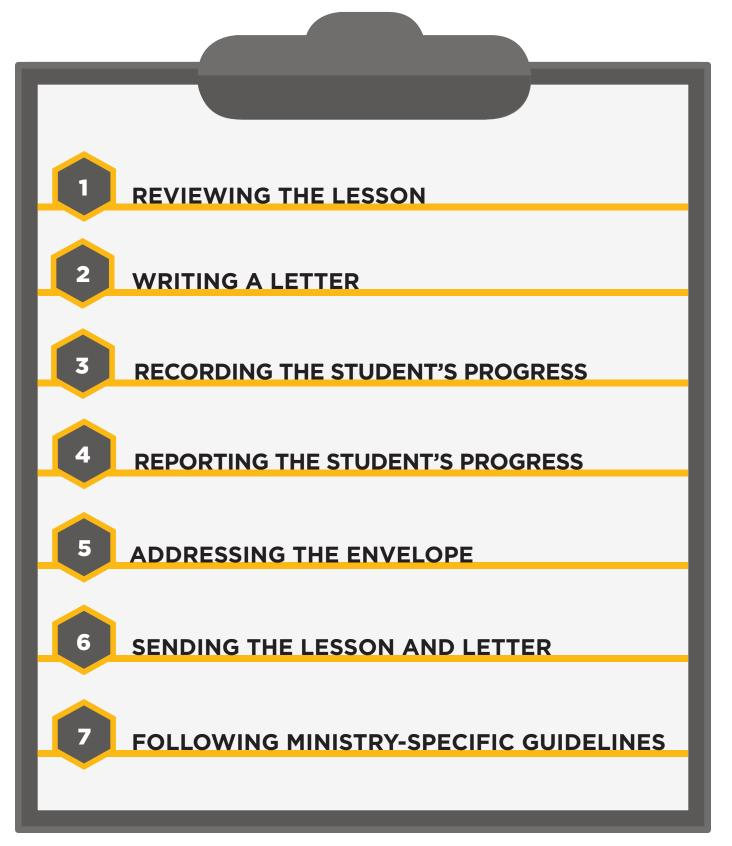
Step 2 The student completes the lesson and sends it back to the Crossroads office.

Step 3 Crossroads sends the next lesson to the student and forwards the student's completed lesson to a volunteer mentor.

As the student works on their next lesson, the mentor reviews the completed lesson and sends it back to the student along with an encouraging letter.

Tier 1 Mentor Responsibilities

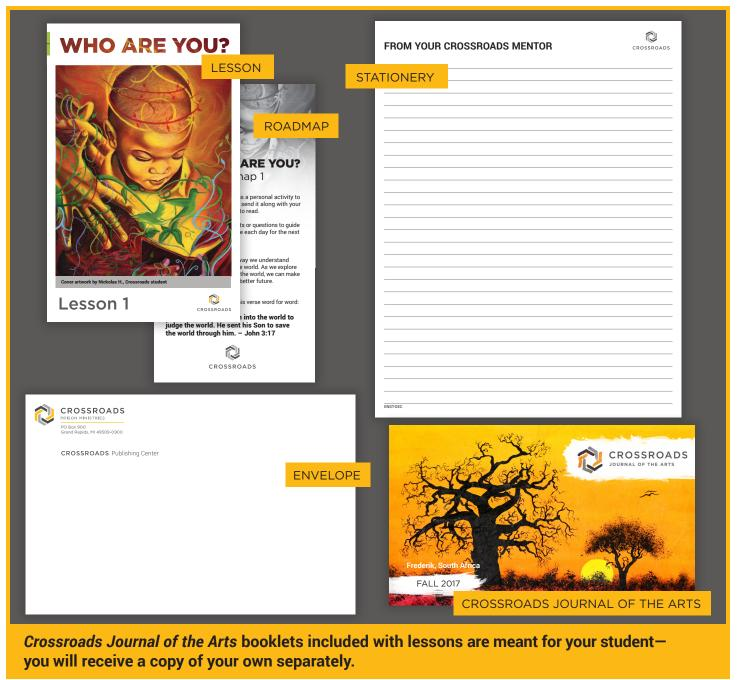
As a mentor, you will receive a new lesson packet from Crossroads regularly (see page 10 for more information about lesson packets). When you receive it, you will be responsible for completing the following seven tasks **promptly** after receiving the packet. Further explanation of each of these tasks begins on page 11 of this handbook.



The Lesson Packet

When a student has completed a lesson, they return it to the Crossroads office. When we receive it, we send the lesson, along with several other documents, to a mentor. We refer to this package as a **lesson packet.** The contents of the packet may vary from country to country.

Here is an example of items you may find in your lesson packet:



The packet will include a student's lesson, and **possibly** a devotional Roadmap, for you to review. There will be Crossroads stationery you will use to write a letter to the student. For countries using the mail system, there will be an envelope to mail the reviewed lesson and the letter to the student. You may also find an enrollment form for the student to hand out and, occasionally, other items or notes for the student.

Each lesson packet may also contain one or two informational notes for YOU, the mentor. They will be clearly marked that they are for mentors only. Please do not send these to students.

REVIEWING THE LESSON

The objective of reviewing a lesson is to help any student, no matter where they are on their faith journey, to find their next step toward fuller faith in Christ.

Lesson packets should be reviewed promptly. Depending on the program delivery method in your country, it may take a significant amount of time for the reviewed lesson to be received by the student. Please review and send the lesson as soon as you can so the student does not need to wait too long for their lesson. Each lesson should take about one hour to review.

Here are the basic steps for reviewing lesson packets as a mentor:



PRAY

Pray before you begin. Ask the Holy Spirit to guide your study and to give you the responses you need to encourage and guide your student.



READ

Read through the lesson and any Roadmaps that are included in the packet.



COMPARE

Use the lesson answer key to check any fact-based answers.

If you find an error or an incomplete answer, write in the correct answer for fill-in-the-blank and multiple-choice questions, or write a note to help your student find the correct answer.

Please do not use scores, check marks or stars, correct students' spelling or grammar or write the total number of errors on either the lesson or the Roadmap. Although it is important to let students know when they have missed a concept and provide helpful feedback, we want to make sure that our focus is on helping students learn more about God's Word and ensuring that they feel encouraged to continue even if they are struggling.

When writing corrections and suggestions, please use only the color(s) of ink permitted within the facilities in your country.

If you find that the student's answers to the fill-in-the-blank questions are similar, but not identical, to the answer key, this may be an indication that they are using a version of the Bible that does not correspond with the lesson material. However, as long as it is clear that the student understood the meaning of the blank and wrote a word similar to the correct answer, please count it as correct.

If you want to figure out what version of the Bible a student is using, websites like www.biblegateway.com can help. You can use their platform to compare versions by entering the Bible verse citation in the search field.



We provide free NIV Bibles for students. You may contact us and request a Bible for your student if you feel that they need one.



INTERACT

Respond to the student's reflections and opinion-based answers in the lesson and any Roadmaps.

When reviewing the student's essay answers and Roadmap reflections, please keep in mind that the answer keys are provided simply as a reference. They give suggestions for possible answers and they can help guide discussion. By focusing on the student's answers and contemplating how you would have answered each question, you will both learn more from the study.

Treat incorrect essay answers as an opportunity to interact. If a student misses the concept on an essay, give them suggestions for places to find the answer, share how you might answer the question and add some supporting verses you have found in your own study of the Bible. We have provided examples of issues that arise frequently, paired with suggestions for how to handle those issues, on page 28. However, when reviewing an essay that asks for the student's opinion, do not mark it incorrect if their opinion differs from yours or is not biblically based; acknowledge their response and then share your own understanding of the passage. When reviewing and commenting on a student's Roadmap reflections, share with the student ways you have applied the verses to your own life (see page 14 for more on Roadmaps).

Celebrate what the student understands. If the student is confident in their work, take the opportunity to dig deeper with them; if not, help them discover the heart of the concepts. As you study together, your student may teach you as much as you teach them. With their life experience and previous Bible study, they may see things that you've never noticed or considered. If you learn something from your student, let them know!



WRITE

Write an encouraging note or comment related to the student's work on each page of the lesson and Roadmap(s).

We ask you to write a note or comment on every page because this makes it clear to the student that you have reviewed all of their work. Students remark regularly that they appreciate knowing someone

has thoroughly reviewed their answers and that they are encouraged by their mentors' comments. The comments can relate to how you have seen a truth apply to your own life or how the section relates to the overall lesson. When you are not sure what to write, simply include a word or phrase to encourage them and let them know they have done great work or have shown good effort (see page 25 for examples of encouraging words and phrases to use).



RESPOND

Respond to the student's prayer requests and answer any questions they have asked about the material.

Students often write questions throughout the lesson and in the space provided for comments. Many students do not have access to biblical study resources—you may be the only person who can help them find answers to their questions. Answer any questions to the best of your ability, but don't hesitate to contact Crossroads if you need additional guidance.


In some courses, space is provided throughout the lesson that students and mentors can use to interact. We call these **conversation boxes**. Students may fill the entire space (since extra paper is often expensive), but if they don't, you may use any blank space to respond and write comments.

Please be sure to indicate that you have prayed for your student in your letter or in the lesson, especially if they have expressed specific requests. It is very meaningful to students to know that people are actively praying for them. During any weeks that you do not receive a lesson, please take the time you would usually spend reviewing lessons to pray for your students and for the ministry.

Prayers for God's people can be found throughout the Bible. We have selected a few as examples that you can use in your letters or in response to your students' prayer requests (see page 27). It is a short list—there are many more!

About Roadmaps

Roadmaps are daily devotional guides for students that are intended to reinforce the truths found in the lessons. Depending on the program delivery method in your country, you may not always receive a Roadmap in a lesson packet, and other times a student may include more than one. The number on the Roadmap may not correspond to the number on the lesson you are reviewing. Please review them as you receive them and return them with the lesson.



Unlike lessons, we do not ask you to score Roadmaps, but we do ask you to read through them and write an encouraging note or comment to students on each page of their completed work. A Roadmap answer key is provided for some courses (located behind the lesson answer key in the answer key book for the course). These answer keys provide you with the text of the passages the student is studying and a theme for each day. The theme represents an idea we are hoping the student grasps from reading the passages.

We do not expect new Christians to be able to do this perfectly. It is more important for the student to be listening to the Holy Spirit and spending time in God's Word than it is for them to write the exact response provided.

If you notice your student is struggling with the questions, please help them to the best of your ability.

Letter writing is what sets Crossroads apart from other prison ministries. Our goal is to make learning about the Bible more relational. Jesus tells us, "For where two or three gather in my name, there am I with them" (Matthew 18:20). For many men and women in prison, the letters you write are the only way they can study with other believers and may be the only connection they have to life outside prison. This is why we ask you to write a **full-page**, **individualized letter** to each student.

Please approach the process humbly. Pray before you write. Ask God to direct your words and to help you include the words your student needs to hear, and trust that the words you are writing are what is needed. It does not have to be perfect; just be sincere. And don't worry if it feels strange at first. Most of us are out of practice when it comes to writing letters, but it gets easier over time.

Please avoid writing in cursive if possible; print or type your letters instead. Many students did not learn cursive in school, so they have trouble reading it.

If you need help thinking of what to write or need some inspiration, you can follow the suggestions in the outline provided below: * Please do not share: your full name,

where you live, the name of the

company you work for, etc.

Sample Letter Outline

A. Briefly introduce yourself.

- Who are you? What is your first name? What type of work do you do? *
- · How did you become a Christian?
- Why did you decide to become a Crossroads mentor?

B. Reflect on the lesson after reviewing it.

- What do the passages in the lesson mean to you? What is God telling you through them?
- How can you apply the lesson topic to your life today?
- How has a passage/story/truth in the lesson changed your life in the past?
- Is there a story, teaching or sermon it reminds you of?
- Are there other Bible passages that relate to the lesson and would provide further wisdom or encouragement for the student? (See page 26 for a list of encouraging Bible verses suggested by other Crossroads students.)

C. Encourage and interact with the student.

- Respond to their questions and prayer requests.
- Write encouraging comments about the student's work.
- · Compliment the student on completing the lesson. Prison is not an easy place to find the time or space to complete studies or to focus on reading.
- Share a Bible story or passage that came to your mind based on one of their answers.
- Let the student know you are praying for their prayer requests.

D. Remind the student that God loves them.

- Write a short prayer for the student based on their requests and/or the lesson topic.
- Write a blessing for the student (see Numbers 6:24–26 for an example).
- Find a verse you can share that shows God's love for them.
- Write some song/hymn lyrics that relate to the topic of the lesson.
- Share a favorite Bible passage. Let the student know why it means so much to you.

E. Sign the letter.

Use your first name only. *

3

RECORDING THE STUDENT'S PROGRESS

We need your help to keep track of students' progress. We ask you to keep track on a **lesson log**, which we provide for you. You will find several pages of these logs at the end of this handbook (see page 29). The lesson logs are a helpful resource you can refer back to when reporting your students' progress to Crossroads. They are especially helpful if you receive more than one Tier 1 lesson per week.

There are two steps to recording a student's progress on the lesson log.

- 1. Look through the lesson again to recall how many questions the student left blank or did not answer correctly. Typically, students do a great job, so the number of errors is easier to track than the number of correct answers. Use the following point system to add up the total number of errors:
 - Each multiple-choice answer, short answer and essay answer is worth one (1) point.
 - Each blank in a fill-in-the-blank answer is worth one (1) point.
- 2. Record the student's information, the number of errors and a brief summary of how the student did on your lesson log. Be sure to note any questions the student had trouble answering and those they answered exceptionally well.

If you need additional lesson logs, please contact your Crossroads office.



REPORTING THE STUDENT'S PROGRESS

Once you have recorded your student's progress, the next step is to report it to the Crossroads office. We ask you to help us track student progress and report their scores for several reasons:

- To give recommendations to parole boards, potential employers and judges regarding the student's effort
- To gauge how effective the lessons are in helping students understand the theological truths
 presented
- To ensure that you received the lesson and that it was reviewed and sent to the student

When reporting a student's progress, please be prepared to include the following information:

EXAMPLE:

Student's given name(s) and surname(s):	John Doe
Student's ID# (if applicable):	12345678
The course name and lesson number:	Who Are You?, Lesson 2
Number of errors:	2
Comments about student's work:	John did a great job completing the lesson. He understands that he needs to begin trusting that God loves him. He left 2 questions blank.
Your given name(s) and surname(s):	Fred Smith

There are three different ways to report a student's progress to Crossroads:



EMAIL

You may report a student's progress by emailing the information to your Crossroads office.



CALL

You may report a student's progress by calling the Crossroads office.



NOTE CARD

You may report a student's progress by writing the information on a note card and giving it to the Crossroads staff.

IF YOU DON'T REPORT YOUR SCORES

If you don't report your students' scores for several weeks, you will be placed **on hold,** meaning you will not be sent any more lessons. We do this because sometimes a mentor is unable to continue reviewing lessons but is also unable to let us know about their changed status. In those situations, if we were to continue to send lessons to that mentor, students' lessons could get lost or dramatically delayed.

When we put you on hold, we will try to contact you using the latest contact information you have provided. If you find that you are not receiving lessons and have not heard from us, or if you feel that you may have been placed on hold in error, please contact us.



ADDRESSING THE ENVELOPE

The following information only applies to extension centers that use the mail delivery system to send lessons to students.

Once you have reviewed the lesson and reported the results to Crossroads, check the back of the lesson for the student's mailing information.

EXAMPLE:

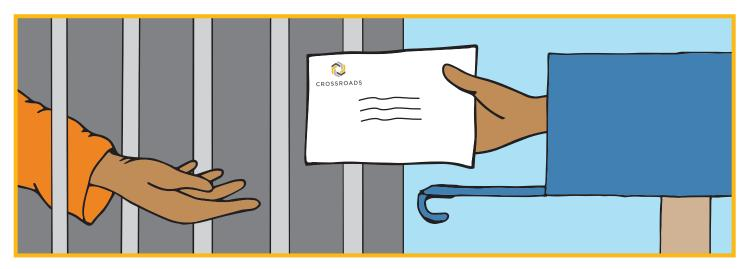
John	Doe		
FIRST	LAST		
12345678			
ID#			
Main Prison		Block	Α
INSTITUTION		HOUSIN	G
123 Centre St	reet		
STREET ADDRESS			
Townsville	Ai	В :	12345
CITY	STA	ΓE	ZIP

Addresses for people in prison are complex, and correctional facilities' mail security protocols often demand a high level of accuracy. This is why items such as "ID#" and "Housing" are so important when they are included in a student's address. When any part of an address is missing, a student's lesson may get lost or delayed in the return process.

The best practice is to make sure that you write the student's address so the information is identical to what the student has written, even if you are unsure about what the letters and/or numbers mean.

PROPER FORM:	EXAMPLE:
Name	John Doe
ID#	12345678
Institution, Housing	Main Prison, Block A
PO Box or Street	123 Centre Street
City, State, ZIP	Townsville, AB 12345

When you have finished addressing the envelope, gather the contents: lesson, Roadmap(s), your letter and anything else that may go to the student. Remove any material that is for mentors only. If you did not receive an envelope with your lesson packet, please inform your Crossroads office.





SENDING THE LESSON AND LETTER

The reviewed lesson and Roadmap(s), your letter and any other notes for the student should be returned to the student promptly, whether you will be delivering them in person or sending them through the mail delivery system.

The following information only applies to extension centers that use the mail delivery system to send lessons to students.

Lesson packets may range in weight, so you will need to determine how much postage will be required for each packet.

EXAMPLE OF STANDARD LESSON PACKET:



EXAMPLE OF HEAVIER LESSON PACKET:



Insufficient postage on an envelope will cause the packet to be rejected from the facility and returned to the Crossroads office, resulting in a delay of two to three weeks before the student receives the lesson.

You can have a lesson packet weighed at the nearest post office if you are unsure of how much postage to use.



FOLLOWING MINISTRY-SPECIFIC GUIDELINES

We serve students in many different prison systems around the world that have varying rules and regulations, but we have highlighted several guidelines that are consistent among facilities as well as several that are specific to Crossroads's guidelines. We deeply desire to be able to serve all students in any correctional facility, and respecting these regulations will ensure that this continues to be possible.

- 1. Please do not send any items to students that are considered contraband in the prison system in your country. When a prison finds any contraband items in a lesson, they will refuse to accept the lesson and will return it to Crossroads, causing a delay in the material reaching the student. Please contact your Crossroads office for details about specific contraband items.
- **2.** Please use only your first name when communicating with students. Please do not use your last name or address in your communication. Remember to remove any inserts that include your personal information before sending the lesson to the student.
- **3.** If a student asks for a parole recommendation letter, please tell them they may send a written request directly to the Crossroads office. As a Tier 1 mentor, you will not have enough information about your student to advocate for them effectively.

- **4.** Use caution when responding to student requests. If a student requests that you contact family, friends or victims on their behalf, please do not do so. Direct any financial or legal requests to Crossroads. Your role is to encourage and disciple your students as you work through the lessons with them. Getting involved with these types of requests can hinder this role. Simply respond to them by stating, "I am not allowed to do this."
- **5.** If your student speaks negatively about the prison system, please offer encouragement rather than becoming involved in negative discussion. The environment in prison breeds negativity and can be oppressive. Over time, this can weigh heavily on students, and they will occasionally express this in some way. Please encourage your student in these moments, keeping in mind that we don't have control over what the student is experiencing.



Contacting the Crossroads Office



REQUESTING TIME OFF FROM REVIEWING LESSONS

When you need to take a break from reviewing lessons for any reason, such as an illness or a vacation, please let us know. Contact the Crossroads office at least two weeks ahead of time to allow us time to process your request. You can make your request by emailing or calling the office.

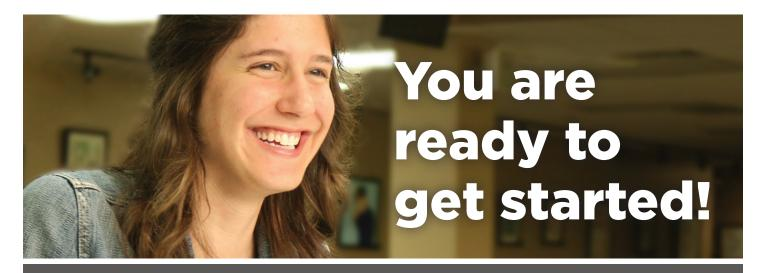


QUESTIONS?

Please feel free to contact us at any time with questions or concerns. Be sure to use your given name and surname when sending an email or leaving a voicemail.

Many mentor resources are available on the Crossroads website at www.cpministries.org/mentors.

We welcome any suggestions regarding edits to our curriculum. If you find a typo or another error in any of our materials, please notify us by using the **curriculum suggestions** contact form on our website.



We are excited to welcome you to the Crossroads mentor team! You are joining a growing group of 5,000 mentors across the United States and in over 20 extension centers worldwide. We know that you will have a big impact on the students you mentor and that they will have an impact on you as well. We have seen the multitude of ways that God has changed lives, prisons and churches through the simple act of writing letters and studying His Word together through the Crossroads mentorship program.

Now that you have reviewed this material, you are ready to get started! **Remember to contact us to let us know that you are ready to start receiving lessons.** We will send your first lesson packet as soon as we hear from you!

ADDITIONAL RESOURCES

Encouraging Words and Phrases for Lessons and Letters

Students appreciate feedback on the work they've done and cherish encouraging letters from their mentors. This list of words and phrases can be used in lessons, Roadmaps and letters.

• (€od	loves	you.
-----	-----	-------	------

- I am curious what you think about _____.
- · I appreciate all your hard work.
- · Your ideas are interesting.
- You've made me think about things in a new way.
- So am I.
- You can change your mind.
- You can learn from your mistakes.
- · You can ask for help.
- I can tell that you are learning.
- You did a really good job on this.
- I can tell you really care about ______.
- I have faith in you.
- Keep up the good work.
- Exactly right.
- You are creative.
- Your ideas are worthwhile.
- · You can say no if you need to.
- Your choices matter.
- Your words are powerful.
- · Your actions are powerful.
- Your story has the power to change other people's lives.
- It may be difficult, but you can choose how you react to things.
- You are more than your emotions.
- · You are kind.
- · Growing is hard work.
- · Great work.
- I believe you.
- I believe in you.
- You are valuable.
- You made an interesting point.
- When you make a mistake, God still loves you.
- You are important.
- Your ideas matter.
- You can make a difference in someone's life.
- I enjoy your comments.
- · I'm glad you're part of this program.
- I'm proud of you.
- Thanks for helping me understand ______.
- I'm grateful God put you in my life.
- Perfect.
- Excellent.
- You are loved.

Encouraging Bible Verses

We asked Crossroads students which Bible verses have been the most encouraging to them during their time in prison. The list below includes the most frequently suggested verses. In cases where students suggested a long passage, only the first verse is provided.

We have provided these verses as they are found in the NIRV Bible, as this version is the easiest to read and understand, but please feel free to share different versions with your students.

God's Love:

God so loved the world that he gave his one and only Son. Anyone who believes in him will not die but will have eternal life. God did not send his Son into the world to judge the world. He sent his Son to save the world through him.

– John 3:16-17

But here is how God has shown his love for us. While we were still sinners, Christ died for us. – Romans 5:8

Trusting God:

The Lord is my shepherd. He gives me everything I need. – Psalm 23

Trust in the Lord with all your heart. Do not depend on your own understanding. In all your ways obey him. Then he will make your paths smooth and straight. – Proverbs 3:5–6

"I know the plans I have for you," announces the Lord. "I want you to enjoy success. I do not plan to harm you. I will give you hope for the years to come." – Jeremiah 29:11

Don't be controlled by love for money. Be happy with what you have. God has said, "I will never leave you. I will never desert you."

— Hebrews 13:5

Ask, and it will be given to you. Search, and you will find. Knock, and the door will be opened to you. – Matthew 7:7–8

Finding Strength:

Jesus looked at them and said, "With people, this is impossible. But not with God. All things are possible with God." – Mark 10:27

No! In all these things we are more than winners! We owe it all to Christ, who has loved us. – Romans 8:37–39

Finally, let the Lord make you strong. Depend on his mighty power. – Ephesians 6:10–18

I can do all this by the power of Christ. He gives me strength. – Philippians 4:13

That's because everyone who is a child of God has won the battle over the world. Our faith has won the battle for us. – 1 John 5:4

Grace:

Everyone has sinned. No one measures up to God's glory. – Romans 3:23–25

Those who belong to Christ Jesus are no longer under God's judgment. – Romans 8:1

When anyone lives in Christ, the new creation has come. The old is gone! The new is here!

– 2 Corinthians 5:17

Loving Others:

If you do not judge other people, then you will not be judged. If you do not find others guilty, then you will not be found guilty. Forgive, and you will be forgiven. – Luke 6:37–38

I give you a new command. Love one another. You must love one another, just as I have loved you. – John 13:34–35

Prayers From Scripture

Below is a short list of prayers found in Scripture that have been reworded for you to use in your letters to students and as you pray for your students. This is not a comprehensive list. Please feel free to use these or create your own based on other Scripture passages.

Ephesians 1:17-19
Father God, I ask You, the Father of our Lord Jesus Christ, to give wisdom to see clearly and truly understand who Christ is and all that Christ has done for him/her. I pray that the eyes of 's heart may be enlightened so that he/she may know the hope to which You have called them, the riches of Your glorious inheritance in Your holy people and Your incomparably great power for us who believe in You. Amen.
Ephesians 3:14-19
Almighty Father, out of Your glorious and unlimited resources, I ask that You give the mighty inner strength of Your Holy Spirit. I pray that Christ will be more and more at home in's heart, living with him/her as he/she trusts in You. May build roots that grow deep into the soil of Your marvelous love. May he/she be able to feel and understand, as all God's children should, how long, how wide, how high and how deep Your love really is, and to experience this love for him/herself, though Your love is so great that we will never see the end of it or fully know or understand it. Fill with Your love. Amen.
Philippians 1:9-11
Father God, I pray that's love may abound more and more in knowledge and depth of insight, so that he/she may be able to discern what is best and may be pure and blameless for the day of Christ, filled with the fruit of righteousness that comes through Jesus Christ, to Your glory and praise. Amen.
Colossians 1:9−12
Dear Heavenly Father, I pray that You will give the wisdom and understanding that the Spirit gives. I pray that will be able to lead a life that is worthy of You, Lord. I pray that will please You in every way and that he/she would bear fruit in every good thing he/she does. I pray that will grow to know You better. I pray that will be very strong, in keeping with Your glorious power. I pray that will be patient and never give up. I pray that will give thanks with joy to You, our Father, because You have made him/her fit to have what You will give to all Your holy people: a share in the kingdom of light. Amen.

Suggestions for Dealing with Essay and Roadmap Issues

SCENARIO 1: The student wrote something misguided or even false about the passages.

We do not want to discourage the student in the difficult task of studying Scripture, but we do want to encourage and teach right understanding. If the student wrote, "When I get to heaven, all of the evil will be weighed against the love I showed to God and people," you could respond, "Remember that Christ died for our sins so that we wouldn't have to be judged or weighed." You could also reference an appropriate verse or passage (e.g., "2 Corinthians 5:21 says that God had Christ, who had no sin, take our place for us, so that in Christ we might become perfectly righteous in God's eyes").

SCENARIO 2: The student summarized only part of the passages, or the student wrote something true about God, but it was not relevant to the passages/question.

This is great! It shows that they are learning about the faith and are also learning to read and meditate on Scripture. God uses Scripture to speak to different people in different ways, so be supportive of what your student is hearing from the Holy Spirit. To provide additional guidance, you can write something like, "That's true! These passages also teach us that God watches over us."

SCENARIO 3: The student did not provide a personal response about how the passages make a difference in their life.

Many students struggle with answering personally. The best way to help them is to lead by example. In other words, try to answer specifically from your own experience, using "I" instead of more general words. For example, if the passages are about rejoicing, instead of writing "Christians should always have a positive and joyful attitude," try saying, "When I'm tempted to complain, I think of something I am thankful for." Alternatively, ask specific questions to guide the student. If the passages are about witnessing, you might ask, "Do you have a friend who doesn't know Christ? Could you ask if that person wants to join you in studying the Bible this week?"

SCENARIO 4: The student skipped parts of the question.

In your letter, encourage the student to try to answer each question even if they are not sure of the right answer. Remind the student that completing the work is for their benefit. The focus is on trying to learn more about God, but, like riding a bike or driving a car, it can be challenging at first, and even "pros" still crash sometimes. The Holy Spirit will guide us and help us as we continue to study and try to understand. The reason we study together is because no individual person has all of the answers. Please note that students are required to complete their work in full in order to receive a certificate of completion for each course.

TIER 1 LESSON LOG



Please use this page to make copies.

Reported to Crossroads?	>						T110G-GFC
Comments about student's work	John did a great job completing the lesson. He understands that he needs to begin trusting that God loves him. He left 2 questions blank.						
Number of errors	2						
Roadmap	+						
Course name & lesson number	Who Are You?						
ID# (if applicable)	12345678						
Student (Given name and surname)	John Doe						
Date	15/6/2019						



TIER 1 LESSON LOG

Please use this page to make copies.

Reported to Crossroads?						
Comments about student's work						
Number of errors						
Roadmap number						
Course name & lesson number						
ID# (if applicable)						
Student (Given name and surname)						
Date						

Statement of Faith

The Bible is God's Word; we can rely on it to guide us.

The Holy Scriptures as originally given by God are divinely inspired, infallible and entirely trustworthy and they are the supreme authority in all matters of faith and conduct. *Hebrews 4:12, Matthew 5:17–18, 2 Timothy 3:16–17, Psalm 119:160*

There is one true God, who is the Father, Son and Holy Spirit.

There is one God, who exists eternally in three persons: the Father, Son and Holy Spirit. *Matthew 3:16–17, Matthew 28:19, John 15:26, 2 Corinthians 13:14*

Jesus Christ is our Lord and Savior.

Our Lord Jesus Christ is God manifest in the flesh. We believe in His virgin birth, sinless human life, divine miracles, vicarious and atoning death, bodily resurrection, ascension, mediatorial work and personal return in power and glory. 1 Corinthians 15:3–4, Hebrews 7:25–27, John 1:1–4, Romans 5:6–8, Colossians 1:15–20

The Holy Spirit lives in us, enabling us to follow Christ.

The Holy Spirit dwells within all believers, enabling them to live a holy life, to witness and to work for the Lord Jesus Christ. *Mark* 13:11, *Matthew* 10:19–20, *Luke* 12:11–12, *Romans* 8:1–17, 1 Corinthians 12:4–11, Galatians 5:13–25

Salvation is by grace, through faith and not by works.

The salvation of lost and sinful humanity is made possible by God's grace, through faith apart from works, through Christ's blood shed on the cross and through the regeneration of the Holy Spirit. *Ephesians 2:8–9, Romans 3:21–28, Romans 5:1–11*

The dead will be resurrected.

The resurrection of both the saved and the lost will occur when Christ returns. Those who are saved will experience the resurrection of eternal life; those who are lost will experience the resurrection of eternal death. *John 5:28–29, Matthew 25:46, 1 Thessalonians 4:13–17, 1 Peter 1:3–5*

We are called to be unified with all believers.

We believe in the unity of the Spirit among all true believers, who are the Church, the Body of Christ. *John 17:20–23, Ephesians 4:4–6, 1 Corinthians 12:12–26, Galatians 3:26–29*



